Electric instantaneous water heater



Water heater that can be installed above or under the kitchen sink



Most important advantages



Copper shielded heating elements Reliable technology ensures long life, resistance to water decay and air bubbles.

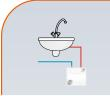


Included in the set finestream spray-head guarantees comfortable use and savings on water and energy up to 50%.

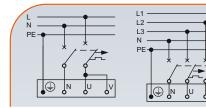


Regulating valve allows for setting comfortable temperature at a maximum possible flow of water.



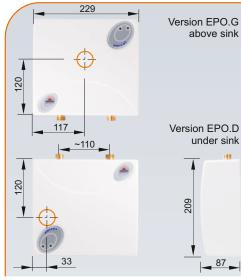


from 4kW



The heating box consists of 2 heating elements, which can be connected to 1 phase 230V ~ or to 2 phases of 3 phase installation 400V 2N ~.

Dimensions



Supply water pressure 0,12 - 0,6 MPa Inlet and outlet section 1/2" outer thread

Safety class IP 24

from 4kW*

* Allows to use one tap at a time.

6kW

6kW

* Allows to use one tap at a time. Recommended use of a fine-stream shower head.

Technical data

Туре	Rated power	Rated voltage	Rated current (A)	Min. connecting wires section (mm ²)	Efficiency (∆t=30°) (l/min.)
EPO.D-4 AMICUS	4 kW	230V~	17,4 / *8,7	3 x 2,5 / *4 x 1,5	1,9
EPO.D-5 AMICUS	5 kW	230V~	21,7 / *10,9	3 x 2,5 / *4 x 1,5	2,4
EPO.D-6 AMICUS	6 kW	230V~	26,1 / *13,0	3 x 4 / *4 x 2,5	2,9
EPO.G-4 AMICUS	4 kW	230V~	17,4 / *8,7	3 x 2,5 / *4 x 1,5	1,9
EPO.G-5 AMICUS	5 kW	230V~	21,7 / *10,9	3 x 2,5 / *4 x 1,5	2,4
EPO.G-6 AMICUS	6 kW	230V~	26,1 / *13,0	3 x 4 / *4 x 2,5	2,9

87

All technical data is based on standards of Central European countries. However, Kospel S.A. is fully flexible to adjust its appliances to other standards. * values for 400V 2N

